Reservoir Committee and Authority Board Meeting

Agenda Item 3.4: Waitlisted Participation

March 21, 2025



Today's Focus

- □ Timeline for Onboarding Waitlisted Agencies
- Waitlist Onboarding Flowchart
- Draft Waitlist Prioritization

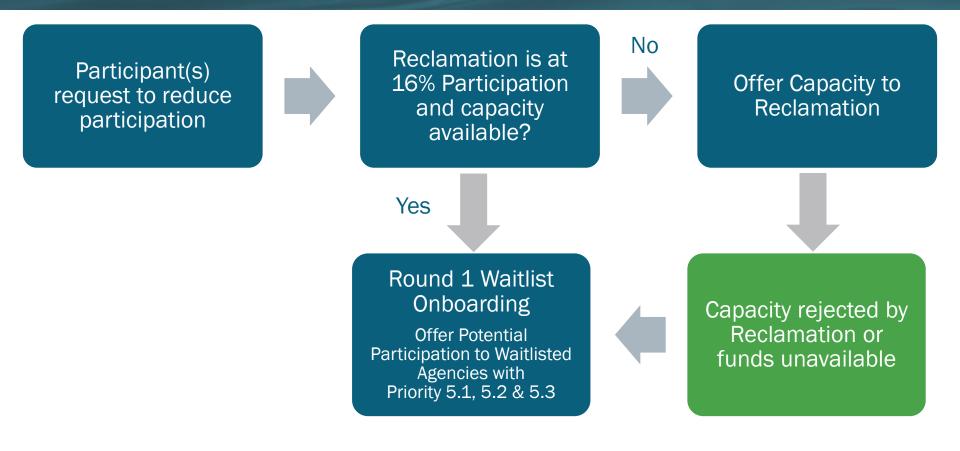
Timeline for Onboarding Waitlisted Agencies Slide 1 of 2

| Timeline | | Trigger/Action | | |
|--|-----------------------|---|--|--|
| Finalize Phase 2 Planning & Budgeting | March 2025 (Today) | Confirm prioritized waitlisted and timeline/process for activating waitlisted agencies. | | |
| | April 2025 | Preliminary Final Draft B&O Contract | | |
| | June 2025 | Issue updated Total Project Cost Estimate, Draft Program Baseline Report, and draft Plan of Finance. Current Participants to notify Sites Staff of any expected changes to Participation | | |
| | August 2025 | Water Right Issued | | |
| | October 2025 | Confirm Reclamation's participation | | |
| | October 2025 | Resolution to Offer Capacity - Identify block of waitlisted agencies to receive offer of capacity, if any. | | |

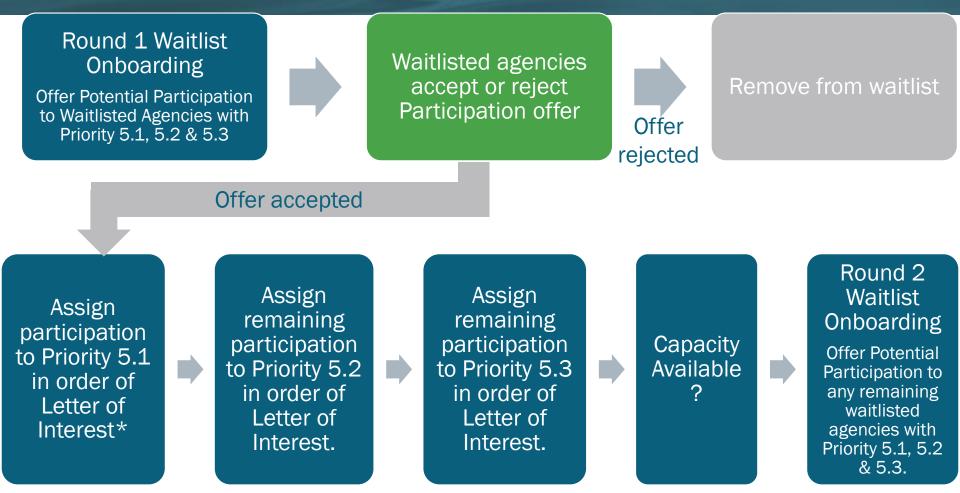
Timeline for Onboarding Waitlisted Agencies Slide 2 of 2

| Timeline | | Trigger/Action | | |
|-------------------------------|--------------------|--|--|--|
| Investor Commitment Period | Oct – Dec 2025 | First Round of Onboarding of Waitlisted Agencies | | |
| | December 2025 | Participant Check In – identify available storage capacity to offer to Second Round of Waitlisted Agencies | | |
| | Feb – Apr 2026 | Second Round of Onboarding Waitlisted Agencies | | |
| | April 2026 | Receive executed B&O Contract from all Participants | | |
| Phase 2 closeout | May — July 2026 | Submit Project financing documents. Make initial draws on financing. Pay off Funding Credit & Reimbursement liabilities. | | |

Draft Waitlist Onboarding Flowchart Slide 1 of 3

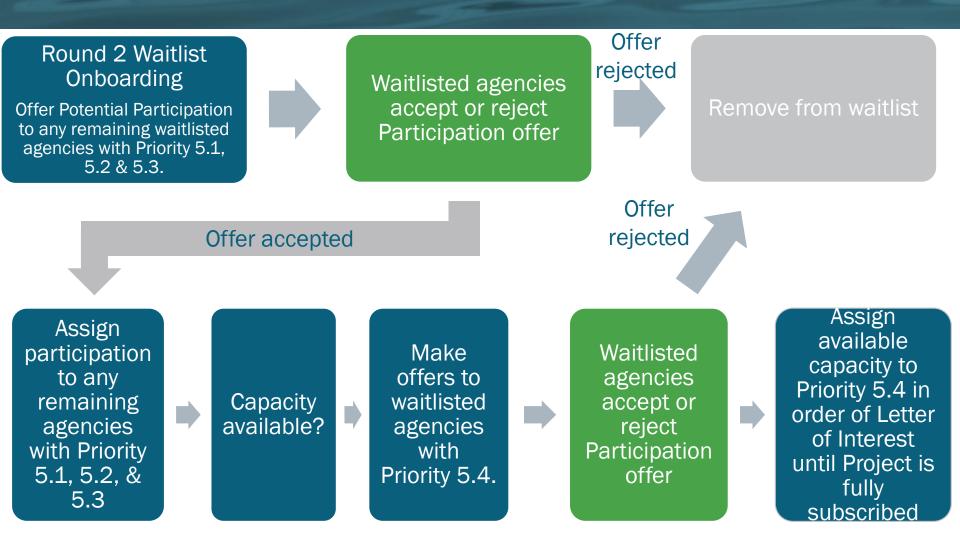


Draft Waitlist Onboarding Flowchart Slide 2 of 3



* If either Santa Clara Valley Water or Wheeler Ridge identify their readiness to accept any or all of the available capacity being offered in Round 1, there will need to be a resolution by the Sites Board of an existing conflict between the Section 6 of the Project Agreement and the Funding and Credit Reimbursement Policy.

Draft Waitlist Onboarding Flowchart Slide 3 of 3



Draft Waitlist Prioritization Slide 1 of 2 *denotes agencies subject to Opportunity Cost Fee

| Participant | Amendment 3 Participation (AF) | Average Annual Water Supply requested | Equivalent Storage Based Allocation Participation | Letter of Interest Date | | | | |
|---|-----------------------------------|---|---|------------------------------|--|--|--|--|
| 5.1 Additional or New Participation in the Sacramento River Hydrologic Region in the spirit of the 25% goal | | | | | | | | |
| Woodland Davis CWA | | 5,000 | 31,170 | 10/14/2021 | | | | |
| Glenn County | n/a | 1,000 | 6,234 | 11/16/2021 | | | | |
| City of Napa | | 4,000 | 24,936 | 1/13/2022 | | | | |
| City of Fairfield* | | 1,500 | 9,351 | 11/13/2023 | | | | |
| 5.2 Additional Participation from existing Project Agreement Members | | | | | | | | |
| | 3,050 | 200 | 1,247 | 2/25/2022 | | | | |
| Wheeler Ridge- Maricopa WSD | | 2,000 | 12,468 | 4/19/2022 | | | | |
| | | 1,500 | 9,351 | 7/13/2022 | | | | |
| Santa Clara Valley WD | 500 | 5,500 | 34,287 | 7/14/2022 | | | | |
| 5.3 New Participation from Prior Project Agreement Members that completely withdrew during a prior phase of the Project | | | | | | | | |
| Pacific Resources MWC | n/a | 2,000 | 12,468 | 3/4/2022 _° | | | | |

Draft Waitlist Prioritization Slide 2 of 2 *denotes agencies subject to Opportunity Cost Fee

| | | and the second se | | | | | | |
|---|-----------------------------------|---|---|----------------------------|--|--|--|--|
| Participant | Amendment 3 Participation (AF) | Average Annual Water Supply requested | Equivalent Storage Based Allocation Participation | Letter of Interest Date | | | | |
| 5.4 New Participation from agencies that have not participated in prior phases of the Project | | | | | | | | |
| Madera County GSA | | 10,000 | 65,340 | 12/14/2021 | | | | |
| Westlands WD | | 10,000 | 65,340 | 2/28/2022 | | | | |
| La Cumbre MWC* | | 1,000 | 6,234 | 5/3/2022 | | | | |
| Dudley Ridge* | | 1,500 | 9,351 | 7/12/2022 | | | | |
| Palmdale WD* | n/a | 2,000 | 12,468 | 9/12/2022 | | | | |
| Western Municipal WD* | | 2,000 | 12,468 | 12/21/2022 | | | | |
| Eastern Municipal WD* | | 1,604 | 10,000 | 10/25/2023 | | | | |
| City of Mountain House* | | 5,500 | 34,287 | 9/10/2024 | | | | |
| | | | | | | | | |



• April 2024: Review prioritization and timeline materials with waitlisted agencies.

• Q4 2025: Staff proceeds with the process and timeline for activating the waitlist and provides updates to the Board when clarification is necessary.